#### Alaska DHSS – Division of Public Assistance Internal Performance Measures: Year-to-Date Performance

Timely Application Actions – SFY24 YTD							
Program	Percent Timely	Target	Difference				
SNAP Expedite applications	63.4%	95.5%	-32.1%				
SNAP Initial applications	40.1%	97.0%	-56.9%				
SNAP Recert applications	20.3%	99.7%	-79.4%				
ATAP Initial applications	38.3%	90.0%	-51.7%				
ATAP Review applications	76.5%	98.0%	-21.5%				
Medicaid Initial applications	45.6%	92.0%	-46.4%				
Medicaid Review applications	55.0%	92.0%	-37.0%				
APA Initial applications	37.3%	70.0%	-32.7%				
APA Review applications	66.1%	96.0%	-29.9%				
GA Initial applications	48.2%	99.7%	-51.5%				

Application Decision Cycle Time – SFY24 YTD							
Program	Average Days	Target	Difference				
SNAP	62	17	-44.6%				
АТАР	56	19	-37.0%				
Medicaid without APA	105	13	-92.1%				
Medicaid with APA	78	52	-25.9%				
APA	93	68	-25.0%				
SB	84	30	-54.1%				

Timely Benefit Issuance – SFY24 YTD							
Program	Percent Timely	Target	Difference				
SNAP	82.1%	93.0%	-10.9%				
Alaska Temporary Assistance Program	79.7%	91.0%	-11.3%				
Medicaid	91.7%	94.0%	-2.3%				
Adult Public Assistance	96.3%	97.0%	-0.7%				

	Percent Meeting		
Performance Measure	Measure	Target	Difference
Obtain employment within 90 days	30.0%	27.0%	3.0%
Cases closed with earnings	35.0%	51.0%	-16.0%
Cases closed and not returned	92.0%	90.0%	2.0%
All families work participation rate	34.0%	50.0%	-16.0%
Two-parent work participation rate	42.0%	90.0%	-48.0%
Job Development	4.0%	10.0%	-6.0%
Timely Actions current through	Mar-24		
Application Decision Cycle Time current through	Mar-24		

ppileation Decision Cycle nine current tinough	
Timely Benefit Issuance current through	Feb-24
Work Services Perf Measures current through	Mar-24

#### Alaska DHSS – Division of Public Assistance Internal Performance Measures: Year-to-Date Performance

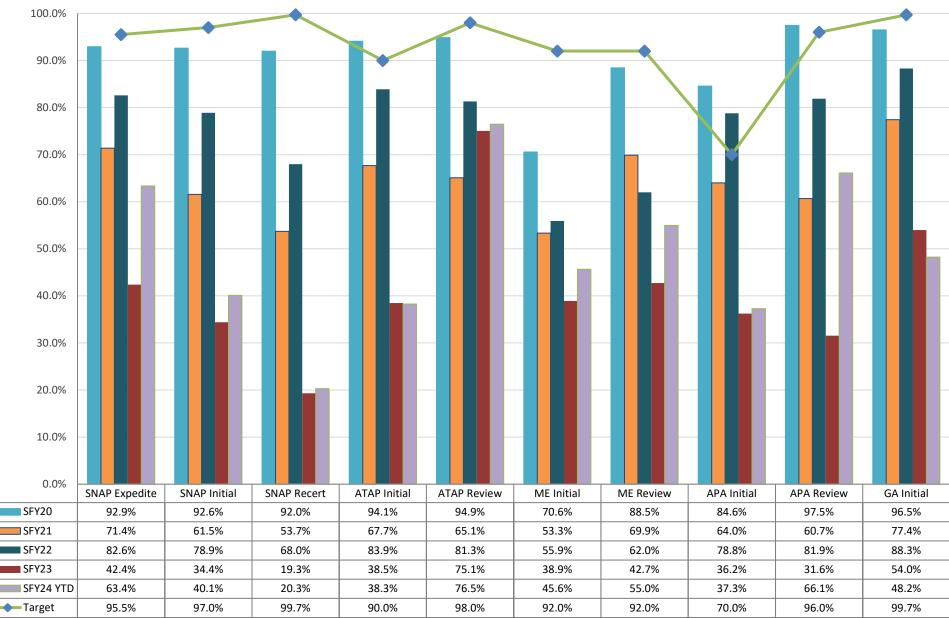
Timely Application Actions							
Program	SFY18	SFY19	SFY20	SFY21	SFY22	SFY23	SFY24YTD
SNAP Expedite applications	79.7%	87.0%	92.9%	71.4%	82.6%	42.4%	63.4%
SNAP Initial applications	86.9%	91.5%	92.6%	61.5%	78.9%	34.4%	40.1%
SNAP Recert applications	68.4%	80.9%	92.0%	53.7%	68.0%	19.3%	20.3%
ATAP Initial applications	87.6%	90.6%	94.1%	67.7%	83.9%	38.5%	38.3%
ATAP Review applications	88.0%	91.6%	94.9%	65.1%	81.3%	75.1%	76.5%
Medicaid Initial applications	53.7%	48.6%	70.6%	53.3%	55.9%	38.9%	45.6%
Medicaid Review applications	83.5%	79.6%	88.5%	69.9%	62.0%	42.7%	55.0%
APA Initial applications	73.0%	81.4%	84.6%	64.0%	78.8%	36.2%	37.3%
APA Review applications	89.5%	93.7%	97.5%	60.7%	81.9%	31.6%	66.1%
GA Initial applications	91.0%	95.1%	96.5%	77.4%	88.3%	54.0%	48.2%

Application Decision Cycle Time (Days)							
Program	SFY18	SFY19	SFY20	SFY21	SFY22	SFY23	SFY24YTD
SNAP	18	12	9	20	25	57	62
АТАР	19	12	14	23	20	44	56
Medicaid without APA	169	171	34	29	57	87	105
Medicaid with APA	65	62	60	59	79	97	78
APA	43	29	31	24	36	64	93
SB	-	20	28	35	30	54	84

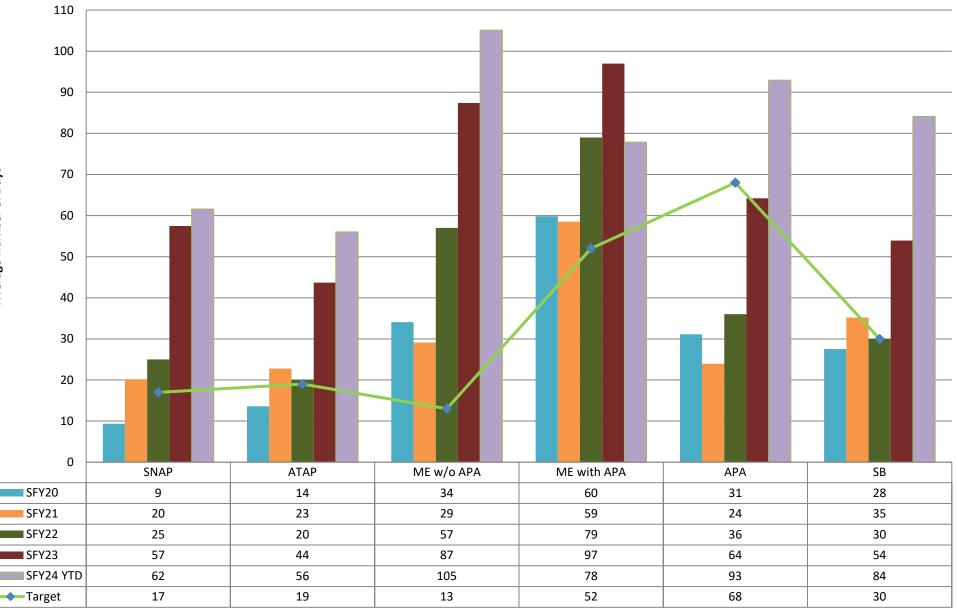
Timely Ongoing Benefit Issuance							
Program	SFY18	SFY19	SFY20	SFY21	SFY22	SFY23	SFY24YTD
SNAP	93.7%	93.0%	95.3%	93.5%	98.4%	83.8%	82.1%
ΑΤΑΡ	91.8%	92.2%	92.4%	91.3%	94.7%	82.2%	79.7%
Medicaid	93.8%	94.6%	95.5%	94.4%	96.9%	96.2%	91.7%
APA	97.2%	97.7%	97.9%	97.1%	98.9%	98.4%	96.3%

Work Services Performance Measures							
Performance Measure	SFY18	SFY19	SFY20	SFY21	SFY22	SFY23	SFY24YTD
Obtain employment within 90 days	32.0%	31.0%	27.0%	21.0%	23.0%	29.0%	30.0%
Cases closed with earnings	44.0%	36.0%	37.0%	27.0%	25.0%	31.0%	35.0%
Cases closed and not returned	85.0%	83.0%	83.0%	85.0%	95.0%	91.0%	92.0%
All families work participation rate	42.0%	49.0%	43.0%	32.0%	29.0%	33.0%	34.0%
Two-parent work participation rate	51.0%	62.0%	56.0%	42.0%	35.0%	43.0%	42.0%
Job Development <sup>#</sup>	-	14.0%	14.0%	7.0%	4.0%	6.0%	4.0%

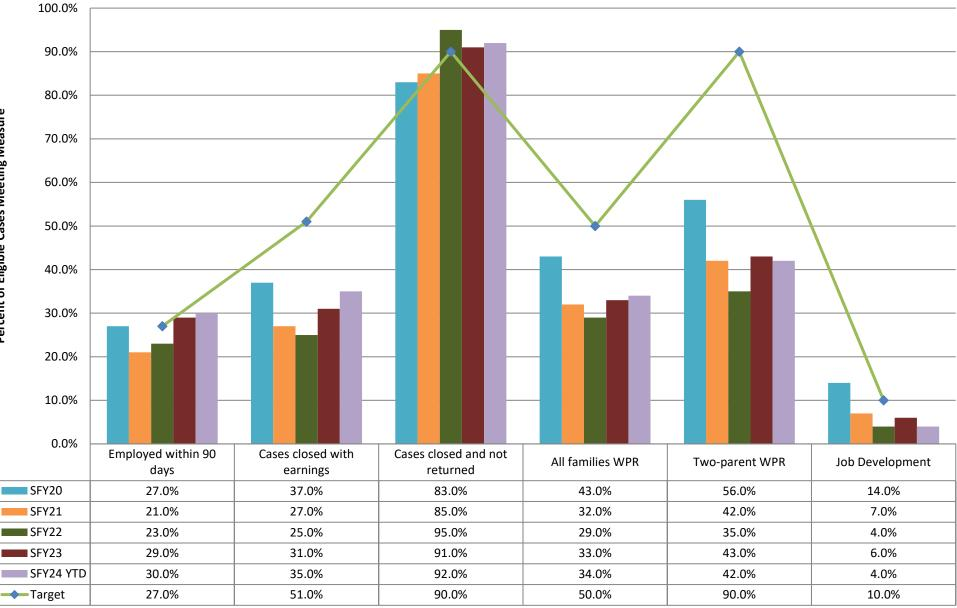
<sup>#</sup> This performance measure started in SFY19



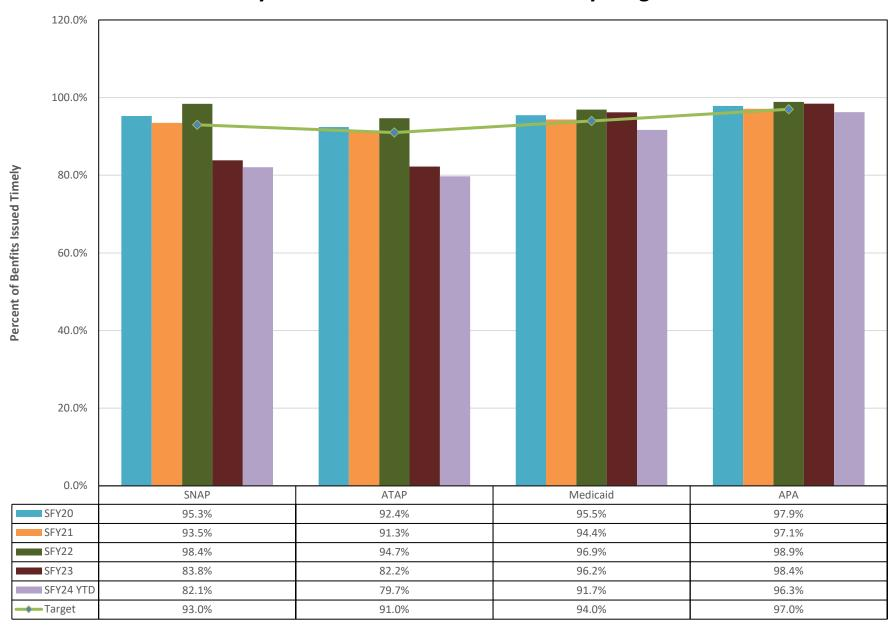
**Timely Application Actions Performance by Program and Applcaton Type** 



# **Application Cycle Time Performance**



### Work Services Performance Measure



## **Timely Benefit Issuance Performance by Program**